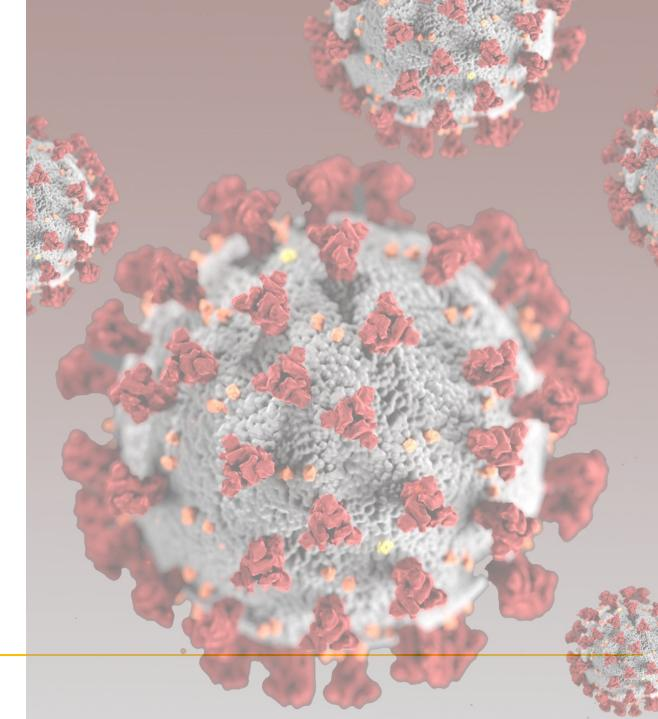
# Alameda County Board of Supervisors

COVID-19 Update

March 16, 2021







# **Alameda County COVID-19 Epidemic Key Points**

- Daily case rate is 5.6 per 100,000 and falling
  - Adjusted Case Rate is 3.6
  - Between 60 and 130 cases reported daily over past 10 days
- Overall test positivity 1.5%
  - 2.4% in lowest HPI quartile
- Hospitalized COVID cases 114 and holding in 110-120 range
  - 33 in ICU
- Testing stable at ~9,600 tests per day

## **Shelter in Place Update**

- AC in Red Tier until at least 3/31
- State modifications to Blueprint,
  - Relaxed Red Tier criteria after 2 million vaccinations in low-income zip codes
    - Orange and Yellow Tier criteria will relax at 4 million
  - Breweries, distilleries added to wineries in Red outdoor with restrictions
  - Outdoor live events with assigned seats allowed in Red effective 4/1
  - Private gatherings still limited to 3 households in Red Tier
  - Sleepaway camps allowed starting June 1
- All Bay Area in Red as of Sunday expect some to Orange Tuesday





# Alameda County Key COVID Facts – One Year Later

First Case Report	2/28/20
First Shelter in Place Order	3/16/20
Total tests done	2,081,178
Total cases reported to date	82,034
Total deaths	1,329
Deaths among those 61 and older	87%
Case fatality	1.6%
Reported hospitalizations	5,209
Latino to White case rate ratio	4.2
Black to White death rate ratio	1.8
Total vaccine doses delivered	590,454



### **COVID-19 Vaccine Update**

- 590,454 vaccine doses delivered to County residents
  - 399,564 first doses
  - 187,456 fully vaccinated
- 30.5% of residents 16 and older have received at least one dose
  - 14.6% fully vaccinated
  - 69% of adults 65+ have received at least one dose, 37% received two
- Increased vaccine eligibility under State guidance, effective 3/15/21
- Community PODs reaching impacted communities
- State allocating 40% of vaccine to lowest income zip codes statewide
- Vaccine supply remains flat

# **Alameda County COVID-19 Vaccination Framework**



- Healthcare workers
- High risk congregate settings
- People aged 65+
- Food/Agriculture/Restaurant/Grocery workers
- Emergency Services workers
- Education/Childcare workers
- People aged 16-64 with high-risk medical conditions and disabilities
- Public transit workers, janitors, utility workers
- People experiencing homelessness



- Older adults
- MediCal or Uninsured
- Areas with very high COVID-19 case rates (HPI Q1 + priority zip codes)
- People with direct contact with clients or the public at work
- People who cannot work from home
- People with limited mobility



\* Alameda County is aligned with state guidance; for details please see:

COVID-19 vaccination page & Essential Workforce definitions & Provider Bulletin, 3/11/21 & High-risk conditions factsheet







#### Alameda County COVID-19 Vaccination Dashboard

%>=16 Years Received First Dose

30.5%

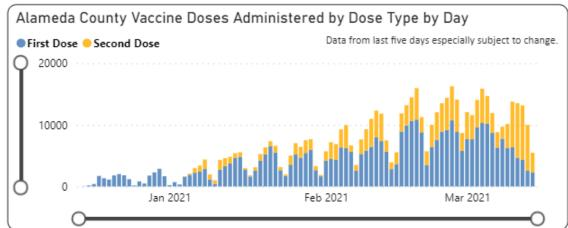
%>=16 Years Fully Vaccinated

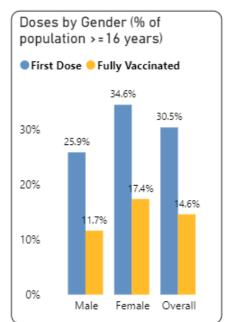
14.6%

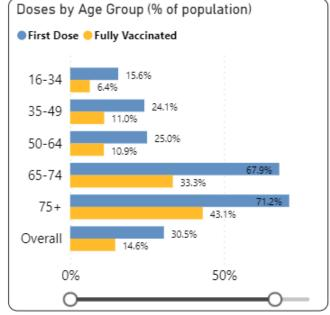
See Counts

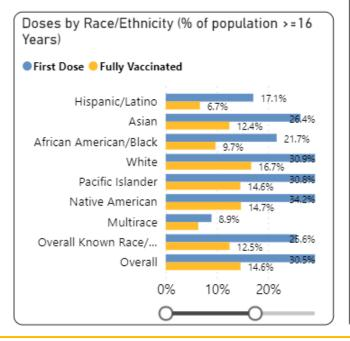
See Percentages

**Doses Received** by the County









Place	Received First Dose	Fully Vaccinated
Alameda	35.4%	17.4%
Albany	38.4%	18.5%
Ashland	22.7%	9.6%
Berkeley	32.8%	17.0%
Castro Valley	36.0%	18.2%
Cherryland	24.1%	11.4%
Dublin	24.2%	11.4%
Emeryville	26.9%	12.9%
Fairview	33.7%	15.9%
Fremont	26.7%	13.2%
Hayward	28.7%	13.1%
Hayward Acres	20.1%	9.2%
Livermore	29.4%	15.3%
Newark	26.8%	12.7%
Oakland	30.5%	14.0%
Piedmont	48.7%	27.7%
Pleasanton	32.5%	17.0%
Remainder of County	30.9%	16.2%
San Leandro	33.5%	14.5%

32.5%

39.9%

33.2%

San Lorenzo

Union City

Sunol

13.9%

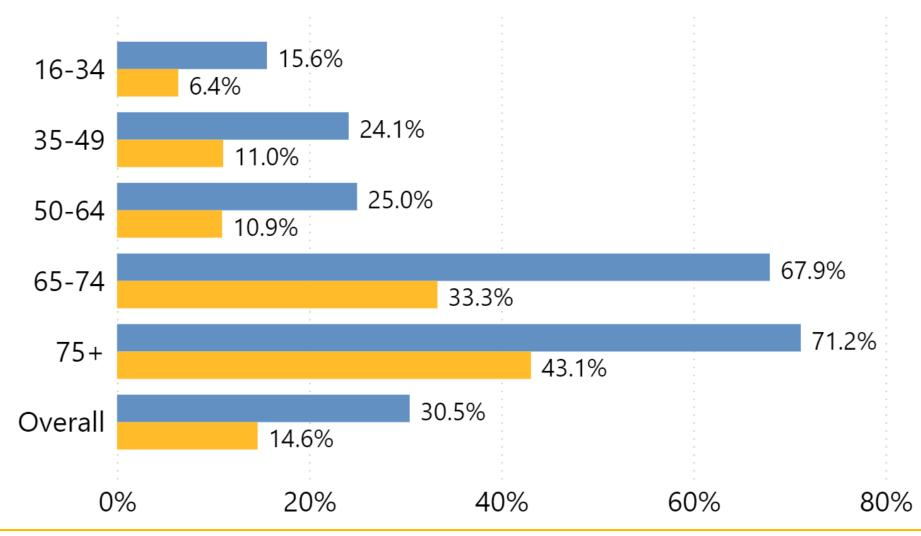
21.0%

16.6%

% of population > = 16 Years

### Vaccinated Alameda County Residents, Percent by Age Group

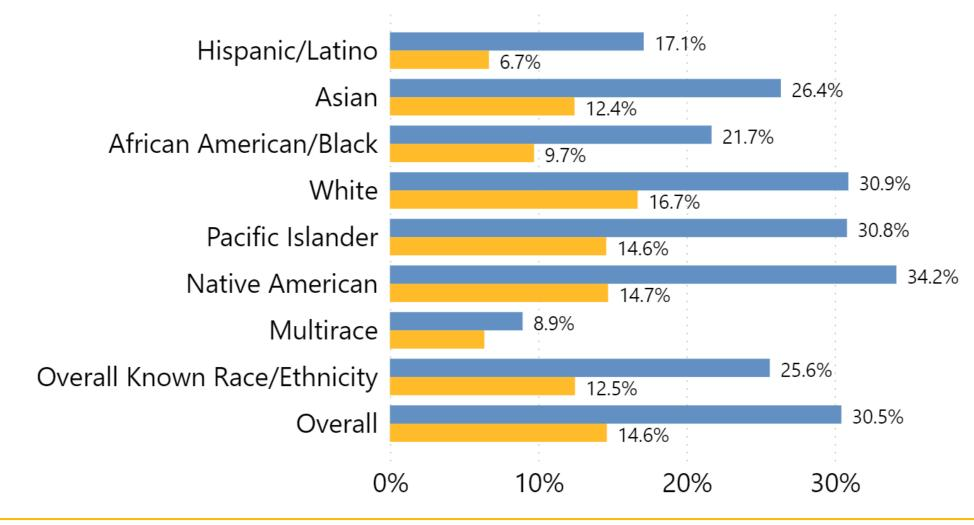
First DoseFully Vaccinated





# Vaccinated Residents, Percent by Race/Ethnicity (16+)

#### First DoseFully Vaccinated

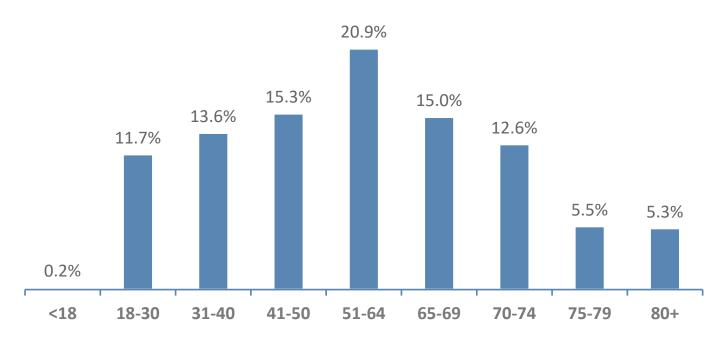




## **Alameda County PODs**

- 76,653 first doses administered through 3.12.21 at the following sites:
- St. Rose Hospital
- Lake Merritt BART
- Castro Valley Library
- Fremont High School, Oakland
- Alameda County Fairgrounds
- Fire Pop-Ups
  - Tiburcio Vasquez (South Hayward, Union City, San Leandro/Cherryland)
  - La Clinica (Fruitvale)
  - Hayward Fire Clinic
- Mobile vaccinators for LTCF and senior homes (private pharmacies)

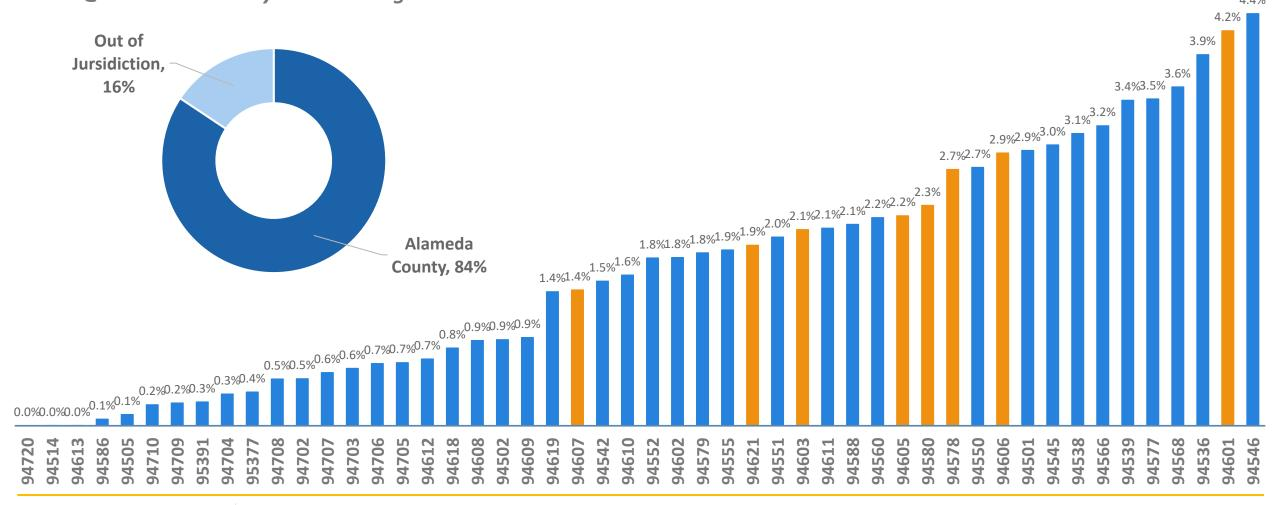
# Doses Administered by Age Group @Alameda County PODS through 3.12.21



# Doses Administered by Zip Code of Residence @Alameda County PODS through 3.12.21 among 84% who are AC residents; orange = high priority zip codes

Doses Administered by County of Residence

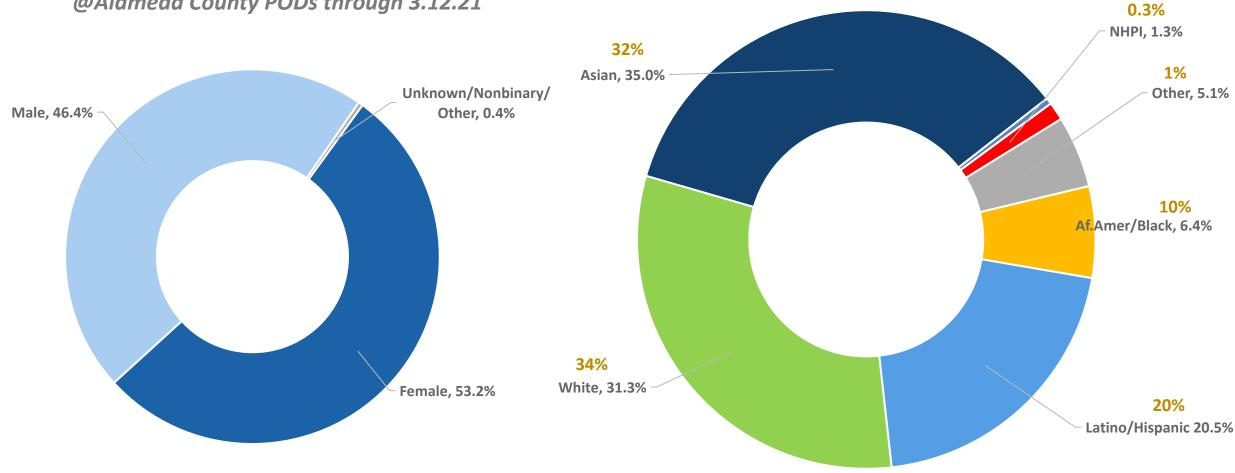
@ Alameda County PODs through 3.12.21





# Doses Administered by Gender @Alameda County PODs through 3.12.21

# Doses Administered by Race/Ethnicity @Alameda County PODs through 3.12.21



Orange = % of County population over age 16





### **CDC Guidance Updated for Fully Vaccinated Persons**

- CDPH guidance forthcoming expect it will be similar
- "Fully vaccinated" means 2 weeks after completing series
- Fully vaccinated people may:
  - Visit with other fully vaccinated people indoors without masks or physical distancing
  - Visit with unvaccinated people from a single household who are at low risk for severe COVID-19 disease indoors without wearing masks or physical distancing
  - Refrain from quarantine and testing following a known exposure if asymptomatic
- This guidance is limited to non-healthcare settings

# Thank you

Questions



